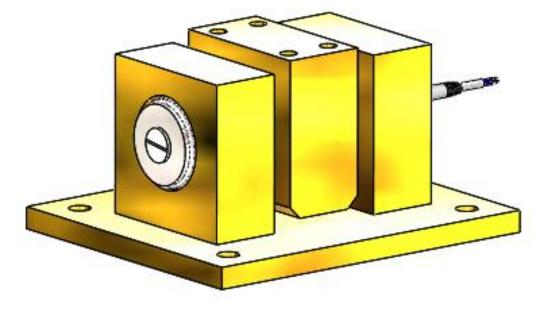


## Advices for mounting KDH-5



To achieve good weighing results, always use flexible connections connect the weighed vessel to surrounding foundation, walls or roof.

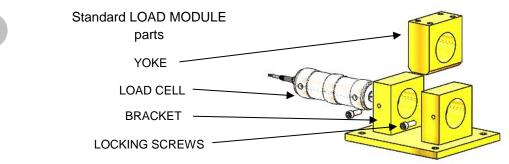
to the vessel and check that no ladders or other arrangements



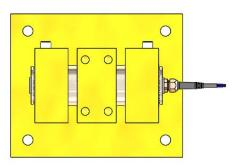


www.blhnobel.com

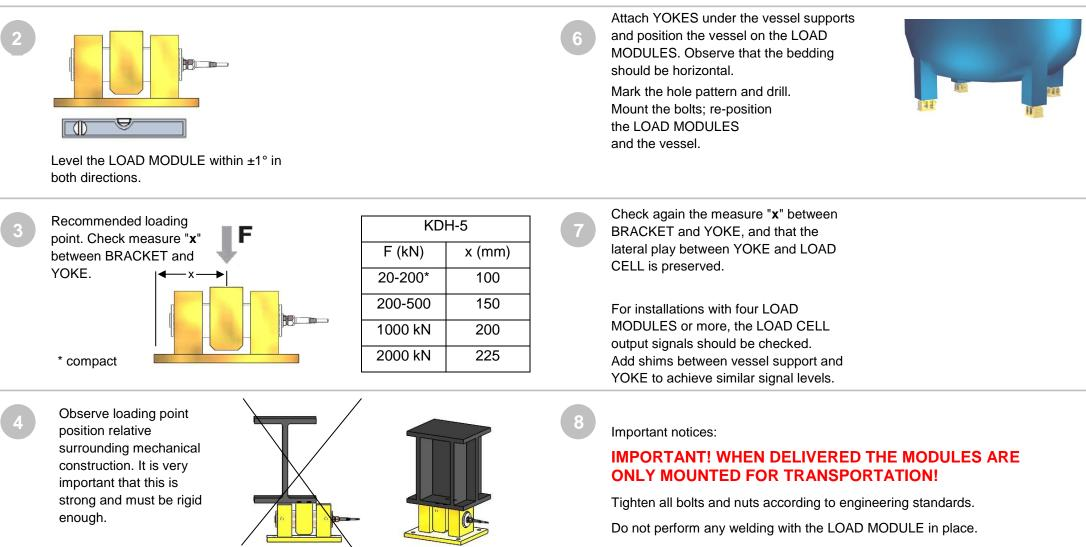
Publication 601 303 R1 © Vishay Nobel AB, 2020-06-09 Subject to changes without notice.



Check that there is a lateral play between YOKE and LOAD CELL by making sure that it is aligned with the LOAD CELL.



## Assemble LOAD CELL, BRACKET, and YOKE to one LOAD MODULE.



Wrong

Correct